
AMC2 - Input/Output Extension Boards

www.boschsecurity.com





The AMC2 16I-16O-EXT, the AMC2 16I-EXT and/or the AMC2 8I-8O-EXT extension boards can only be used with the AMC2 access controller and provides additional input and output contacts.

The AMC2 controller has eight input and eight output signals. The AMC2 determines the door status (open or closed) via the analog input signals. The relay outputs can be used to activate locking mechanisms, for example.

If there are not enough contacts available on the AMC2 to transfer the necessary signals, up to three AMC2 xI-xO-EXT units can be connected to provide additional inputs and outputs.



Notice

Systems with **Access Personal Edition** Software can only connect one I/O-Extension to an AMC2 Controller.

The electronics are located in a plastic housing, similar to the one on the AMC2 controller.

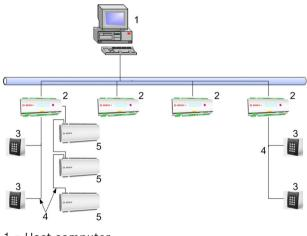
The AMC2 16I-16O-EXT has 16 analog inputs and 16 relay outputs. It receives door status signals via the inputs and can authorize door releases or send messages to external surveillance systems via the outputs.

- RS485 connection to the AMC2 controller
- Three models available one with 8 inputs & 8 outputs, one with 16 inputs & 16 outputs, and one with 16 inputs
- Status of inputs and outputs shows on AMC2 LCD display
- ▶ Transfer rate to EXT interface (RS485): 9,6 kBit/sec
- ► The AMC2 Extensionboards can be supplied with the PBC-60 power supply unit with integrated UPS.

Reduced versions of the extension board are also obtainable to make full use of the available signals. The AMC2 8I-8O-EXT module has eight input and eight output signals. The AMC2 16I-EXT has 16 analog inputs.

System overview

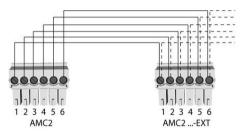
The AMC2 xxx-EXT is integrated into the system via the AMC2 controller.



1 = Host computer 2 = AMC2

- 3 = Card reader
- 4 = Communication and power supply
- 5 = AMC2 xxx-EXT

In the default configuration, the connection to the AMC2 is established via the RS485 interface.



Installation/configuration notes

Up to three extension boards can be connected to one AMC2 controller; this provides a maximum of 56 input and output signals for configuration with the AMC2 signals.

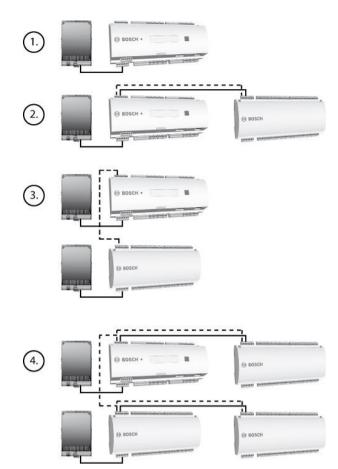
For a system configuration the AMC2 16I-16O-EXT, AMC2 16I-EXT, and AMC2 8I-8O-EXT can also be used in combination, e.g. two AMC2 16I-16O-EXTs and one AMC2 8I-8O-EXT – but the maximum number of modules that can be connected is also restricted to three per AMC2 controller.

i Notice

Systems with **Access Personal Edition** Software can only connect one I/O-Extension to an AMC2 Controller.

An AMC2 16I-16O-EXT can only provide signals for the entrances of the AMC2 controller to which it is connected. It is not possible to transmit to another AMC2.

Configuration examples:



Solid lines: Power supply

- Dotted lines: Data lines
- 1. AMC2 with power supply.
- 2. Power and data are supplied to the AMC2 xxx-EXT via the AMC2.
- 3. The AMC2 xxx-EXT with its own power supply receives data from the AMC2.
- 4. The first AMC2 xxx-EXT is supplied by the AMC2 the second has its own power supply and a connection to the third. All AMC2 xxx-EXTs receive their data from the AMC2.

Power supply

An external power supply (10 to 30 V DC) for the AMC2 is connected to the first (positive) and third pin (negative).

When using an uninterruptible power supply (UPS), the relevant UPS output relay is connected to the pins

- 4 and 7 for alternating current (AC)
- 5 and 7 for the battery
- 6 and 7 for direct current (DC)

Otherwise, these pins will short-circuit.

Voltage equalization - grounding

- Different grounds can be balanced via jumpers with protective ground.
- A line (shielding, potential equalization) with protective ground must only be connected in one place.
- For further instructions, please see the operating manual.

Contacts

Inputs

The analog inputs can be used as digital or analog contacts. For analog use, resistance values can be specified to check for cable breaks and short-circuits.

Relay outputs

The relay outputs offer the following functions:

- The outputs can operate with potential free contacts for external power supply (dry mode).
- The outputs can operate using the internal voltage of power supply (wet mode).
- Only ohm resistive loads can be connected to the relay.
- Inductive loads must be bypassed via recovery diodes. These diodes (IN4004) are enclosed.

General instructions

- All access equipment should be mounted within a "secured area".
- Detailed connection conditions are specified in the operating manual!
- After purchase, primary AC power must be carried out by a licensed electrician.

Technical specifications

Hardware16 or 8 or null relay outputs - with ohm load: -max. switching current: 1,25 AIch or 8 analog inputs16 or 8 analog inputsIch or 8 analog inputsTamper switching current: 1,25 AIch or 8 analog inputs0°C to +45°C (32° F to 113° F)Ich or 30 V DC, max. 60 VA Available for external devices: 55 VA - or via the AMC2Power supply10 or 30 V DC, max. 60 VA Available for external devices: 55 VA - or via the AMC2Protection classIP 30HousingBase: PPO (UL 94 V-0) Upper: Polycarbonate (UL 94 V-0) Upper: Polycarbonate (UL 94 V-0)ColorWhiteDimensionsWxHxD: 232 x 90 x 46 mm (9.13 x 3.54 x 1.81 in.)WeightApprox. 0.4 kg (0.88 lb)TypeRail mounting		
TemperatureO°C to +45°C (32° F to 113° F)Power supply-10 or 30 V DC, max. 60 VA Available for external devices: 55 VA - or via the AMC2Protection classIP 30HousingBase: PPO (UL 94 V-0) Upper: Polycarbonate (UL 94 V-0)ColorWhiteDimensionsWxHxD: 232 x 90 x 46 mm (9.13 x 3.54 x 1.81 in.)WeightApprox. 0.4 kg (0.88 lb)	Hardware	- max. switching voltage: 30 V DC
Temperature0°C to +45°C (32° F to 113° F)Power supply10 or 30 V DC, max. 60 VA Available for external devices: 55 VA - or via the AMC2Protection classIP 30HousingBase: PPO (UL 94 V-0) Upper: Polycarbonate (UL 94 V-0)ColorWhiteDimensionsWxHxD: 232 x 90 x 46 mm (9.13 x 3.54 x 1.81 in.)WeightApprox. 0.4 kg (0.88 lb)		16 or 8 analog inputs
Power supply-10 or 30 V DC, max. 60 VA Available for external devices: 55 VA - or via the AMC2Protection classIP 30Housing ColorBase: PPO (UL 94 V-0) Upper: Polycarbonate (UL 94 V-0)ColorWhiteDimensionsWxHxD: 232 x 90 x 46 mm (9.13 x 3.54 x 1.81 in.)WeightApprox. 0.4 kg (0.88 lb)		Tamper switch
Available for external devices: 55 VA - or via the AMC2Protection classIP 30Housing Upper: Polycarbonate (UL 94 V-0) Upper: Polycarbonate (UL 94 V-0)ColorWhiteDimensionsWxHxD: 232 x 90 x 46 mm (9.13 x 3.54 x 1.81 in.)WeightApprox. 0.4 kg (0.88 lb)	Temperature	0°C to +45°C (32° F to 113° F)
ClassBase: PPO (UL 94 V-0) Upper: Polycarbonate (UL 94 V-0)ColorWhiteDimensionsWxHxD: 232 x 90 x 46 mm (9.13 x 3.54 x 1.81 in.)WeightApprox. 0.4 kg (0.88 lb)	Power supply	Available for external devices: 55 VA
ColorWhiteDimensionsWxHxD: 232 x 90 x 46 mm (9.13 x 3.54 x 1.81 in.)WeightApprox. 0.4 kg (0.88 lb)		IP 30
Dimensions WxHxD: 232 x 90 x 46 mm (9.13 x 3.54 x 1.81 in.) Weight Approx. 0.4 kg (0.88 lb)	Housing	· · · · ·
Weight Approx. 0.4 kg (0.88 lb)	Color	White
	Dimensions	WxHxD: 232 x 90 x 46 mm (9.13 x 3.54 x 1.81 in.)
Type Rail mounting	Weight	Approx. 0.4 kg (0.88 lb)
	Туре	Rail mounting

Ordering information

AMC2 8I-80-EXT

8 input/output extension board, up to three per AMC, can be combined with the AMC2 16I-EXT and the AMC2 16I-16O-EXT Order number **API-AMC2-8IOE**

AMC2 16I-16O-EXT

16 input/output extension board, up to three per AMC, can be combined with the AMC2 16I-EXT and the AMC2 8I-8O-EXT

Order number API-AMC2-16IOE

AMC2 16I-EXT

16 input extension board, up to three per AMC, can be combined with the AMC2 16I-16O-EXT and the AMC2 8I-8O-EXT Order number **API-AMC2-16IE**

Represented by:

Americas:

Americas: Bosch Security Systems, Inc. 130 Perinton Parkway Fairport, New York, 14450, USA Phone: +1 800 289 0096 Fax: +1 585 223 9180 security.sales@us.bosch.com www.boschsecurity.us

Europe, Middle East, Africa: Bosch Security Systems B.V. P.O. Box 80002

P.O. Box 80002 5617 BA Eindhoven, The Netherlands Phone: + 31 40 2577 284 Fax: +31 40 2577 330 emea.securitysystems@bosch.com www.boschsecurity.com

@ Bosch Security Systems 2013 | Data subject to change without notice 1354705675 | en, V2, 13. Nov 2013

Asia-Pacific:

Asia-Pacific: Robert Bosch (SEA) Pte Ltd, Security Systems 11 Bishan Street 21 Singapore 573943 Phone: +65 6571 2808 Fax: +65 6571 2609 apr.securitysystems@bosch.com www.boschsecurity.asia

China:

China: Bosch (Shanghai) Security Systems Ltd. 201 Building, No. 333 Fuquan Road North IBP Changning District, Shanghai 200335 China Phone +86 21 22181111 Fax: +86 21 22182398 www.bacsbecurity.com.cn www.boschsecurity.com.cn

America Latina:

America Latina: Robert Bosch Ltda Security Systems Division Via Anhanguera, Km 98 CEP 13065-900 Campinas, Sao Paulo, Brazil Phone: +55 19 2103 2860 Fax: +55 19 2103 2862 Iatam.boschsecurity@bosch.com www.boschsecurity.com