

UHI-OG(S)-0 Indoor Camera Housing



The Indoor Camera Housing is a smartly styled unit, intended for use inside. This housing is both cost-competitive and installer-friendly.

Functions

Easy installation

The unique, hinged, side-opening design provides easy installation of all camera/lens combinations, and allows access to most camera and lens controls when the housing is mounted. Route power, video, and lens control cabling through the liquid-tight fittings in the bottom rear of the housing, or for even better cable management, via the feed-through entry holes in the base. Mounting holes in the base permit installation to a wide range of pan/tilts, adjustable heads, and various camera-mounting brackets.

Dinion ready

This housing supports installation of Dinion style cameras with fixed focal, varifocal, or up to a 15x motorized zoom lens.

Secure

For increased security, the units come with tamperresistant screws for the locking clasps to prevent illegitimate access to the housing contents. The housing is an optimal solution for protecting your indoor video surveillance applications.

Regulatory in	tormat	ion
---------------	--------	-----

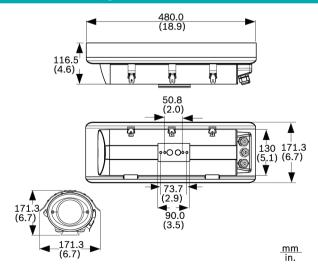
Safety	acc. to EN 60950-1 (CE)
	acc. to UL 2044-1; CAN/CSA C 22.2 no. 1-98

- ► Protects camera/lens combinations up to 317 mm (12.48 in) length
- ► Hinged side opening for easy installation and camera setup
- ► Strong aluminum construction
- ► Cable routing through base or rear of housing
- ▶ Tamper-resistant
- ► Self cleaning glass

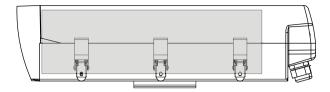
Immunity	acc. to EN 50130-4 (CE)
Emission	acc. to EN 55022 class B (CE)
	acc. to EN 61000-3-2 (CE); EN 61000-3-3 (CE)
	acc. to FCC CFR 47 Part 15, Class B

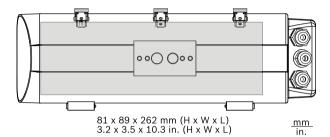
Region	Regulatory compliance/quality marks	
Europe	CE	UHI-OGx

Installation/configuration notes



Dimensions in mm for UHI-OG(S)-0 housings indoor units





Dimensions in mm maximum internal usable space available (based on camera/lens size)



Notice

Allowance is provided for wiring and connector space requirements

Technical specifications

Electrical/Mechanical

Rear fitting	1 x, cable diameter 4.0 to 7.0 mm (0.16 to 0.28 in)
Rear fittings	2x , cable diameter 6.5 to 10.5 mm (0.26 to 0.42 in)
Bottom feeds	2 x, cable diameter 4.0 to 7.0 mm (0.16 to 0.28 in)
Window	3 mm (0.12 in) glass
Locking clasps	Tamper-resistant screws provided
Camera power ratings	24/120/230 VAC, 50/60 Hz, 6.3 A
Camera mounting	Removable camera/lens tray, mounted with two screws
Max camera + lens size (H x W x L)	81 x 89 x 317 mm (3.19 x 3.50 x 12.48 in)
Construction	Aluminum casing, neoprene gaskets, all stainless steel hardware

Represented by:

Europe, Middle East, Africa: Bosch Security Systems B.V. P.O. Box 80002

Phone: + 31 40 2577 284 www.boschsecurity.com/xc/en/contact/ www.boschsecurity.com

Germany:

Bosch Sicherheitssysteme GmbH Robert-Bosch-Ring 5 85630 Grasbrunn Tel.: +49 (0)89 6290 0 Fax:+49 (0)89 6290 1020 de.securitysystems@bosch.com www.boschsecurity.com

Dimensions See drawings Weight 2.3 kg (5.1 lb) Mounting 2 x pair of tapped holes thread 1/4-20 inner pair 50.8 mm (2.0 in) center spread outer pair 73.7 mm (2.9 in) center spread Color Gray		
Mounting 2 x pair of tapped holes thread 1/4-20 inner pair 50.8 mm (2.0 in) center spread outer pair 73.7 mm (2.9 in) center spread	Dimensions	See drawings
thread 1/4-20 inner pair 50.8 mm (2.0 in) center spread outer pair 73.7 mm (2.9 in) center spread	Weight	2.3 kg (5.1 lb)
inner pair 50.8 mm (2.0 in) center spread outer pair 73.7 mm (2.9 in) center spread	Mounting	2 x pair of tapped holes
outer pair 73.7 mm (2.9 in) center spread	thread	1/4-20
	inner pair	50.8 mm (2.0 in) center spread
Color Gray	outer pair	73.7 mm (2.9 in) center spread
	Color	Gray

Environmental

Operating temperature	-40 °C to +50 °C (-40 °F to +122 °F)
Enclosure protection	IP66, NEMA-4X

Ordering information

UHI-OG-0 Indoor camera housing

Indoor camera housing

Order number UHI-OG-0 | F.01U.026.741

UHI-OGS-0 Indoor housing with sunshield

Indoor camera housing with sunshield.

Order number UHI-OGS-0 | F.01U.028.282

Accessories

LTC 9215/00 Wall mount with cable feed through, 12"

Wall mount for camera housing, cable feed-through, 30 cm (12 in): for outdoor use.

Order number LTC 9215/00 | 4.998.137.651

LTC 9215/00S Wall mount for UHI/UHO

Wall mount for camera housing, cable feed-through, 18 cm (7 in); for indoor use.

Order number LTC 9215/00S | F.01U.503.621

LTC 9219/01 Feed through J mount

J-mount for camera housing, 40 cm (15 in); for indoor use.

Order number LTC 9219/01 | F.01U.503.623

HAC-TAMP01 Tamper switch kit for UHI/UHO Series

Tamper switch kit for HSG and UHI/UHO series enclosures

Order number HAC-TAMP01 | F.01U.005.044

North America:

Bosch Security Systems, LLC 130 Perinton Parkway Fairport, New York, 14450, USA Phone: +1 800 289 0096 Fax: +1 585 223 9180 onlinehelp@us.bosch.com www.boschsecurity.com

Asia-Pacific:

Robert Bosch (SEA) Pte Ltd, Security Systems 11 Bishan Street 21 Singapore 573943 Phone: +65 6571 2808 Fax: +65 6571 2899 www.boschsecurity.com/xc/en/contact/ www.boschsecurity.com